Deck Plans • CARNIVAL CONQUEST®

Human,


ACCOMMODATIONS SYMBOL LEGEND

- ➤ King Bed does not convert to Twin Beds
- ▲ Twin Bed and Single Sofa Bed


EL EL

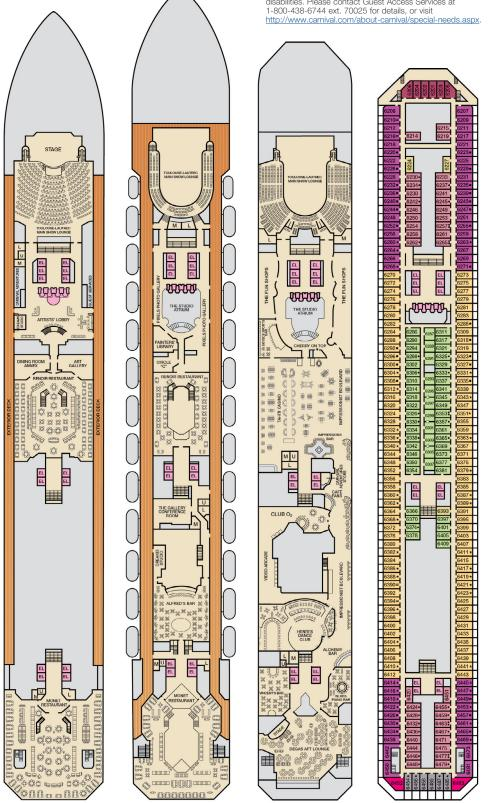
- ★ 2 Twin Beds (convert to King) and Single Sofa Bed • 2 Twin Beds (convert to King) and 1 Upper Pullman
- King Bed (does not convert to Twin Beds) and Single Sofa Bed
- : 2 Twin Beds (convert to King) and 2 Upper Pullmans
- 2 Twin Beds (convert to King), Single Sofa Bed and 1 Upper Pullman
- † 2 Twin Beds (convert to King) and Double Sofa Bed
- V 2 Twin Beds (convert to King), Single Sofa Bed and 2 Uppers Beds do not convert to king when both Upper Pullmans in use 2 Twin Beds (convert to King), Double Sofa Bed and
- = 2 Twin Beds (convert to King), Single Sofa Bed with
- Convertible Bunk ◆ Stateroom with 2 Porthole Windows
- Connecting staterooms (ideal for families and groups of friends) U Unisex Wheelchair Accessible Restroom
- * Twin beds do not convert to a King Bed.
- 6B Staterooms with obstructed views: 2446, 2449.
- All accommodations are non-smoking.

Accessible staterooms are available for guests with disabilities. Please contact Guest Access Services at 1-800-438-6744 ext. 70025 for details, or visit

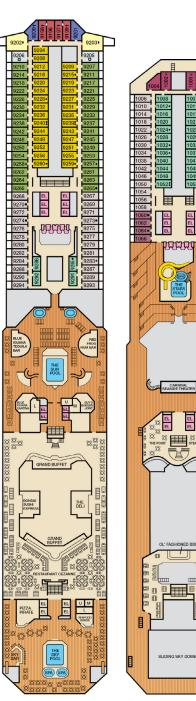


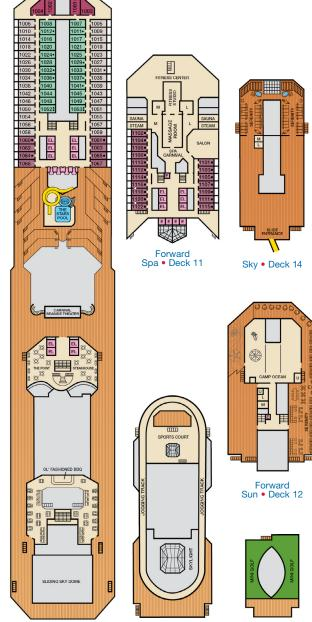
CATEGORIES











Lobby • Deck 3

Atlantic • Deck 4

Promenade • Deck 5

Upper • Deck 6

Empress • Deck 7

Verandah • Deck 8

Lido • Deck 9

Panorama • Deck 10

Aft Spa • Deck 11

Aft Sun • Deck 12

CARNIVAL CONQUEST®

ACCOMMODATIONS SYMBOL LEGEND


- ➤ King Bed does not convert to Twin Beds
- ▲ Twin Bed and Single Sofa Bed
- ★ 2 Twin Beds (convert to King) and Single Sofa Bed
- 2 Twin Beds (convert to King) and 1 Upper Pullman King Bed (does not convert to Twin Beds) and Single Sofa Bed
- 2 Twin Beds (convert to King) and 2 Upper Pullmans

- 2 Twin Beds (convert to King), Single Sofa Bed and 1 Upper Pullman † 2 Twin Beds (convert to King) and Double Sofa Bed
- V 2 Twin Beds (convert to King), Single Sofa Bed and 2 Uppers Beds do not convert to king when both Upper Pullmans in use


 2 Twin Beds (convert to King), Double Sofa Bed and 1 Lower Pullman
- 2 Twin Beds (convert to King), Single Sofa Bed with Convertible Bunk Stateroom with 2 Porthole Windows
- Connecting staterooms (ideal for families and groups of friends)
- U Unisex Wheelchair Accessible Restroom
- * Twin beds do not convert to a King Bed.
- All accommodations are non-smoking.
 - --- Accessible Routes including Ramps
 - Restrooms, Elevators, Lifts and other Accessible Areas
 - Fully Accessible Staterooms (FAC)
 - Fully Accessible Staterooms Single Side Approach (FAC-SSA)
 - Ambulatory Accessible Staterooms (AAC)

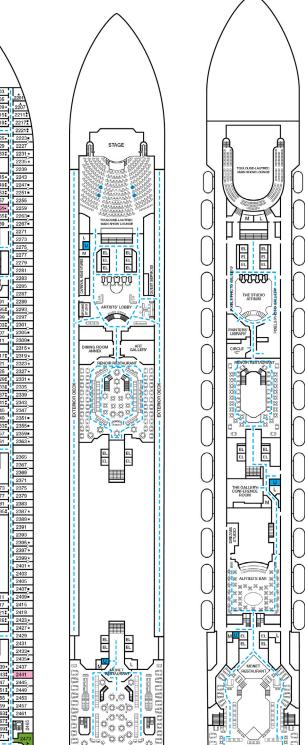
DECK PLANS

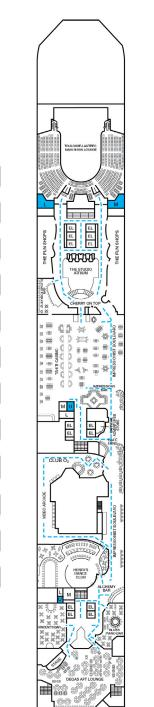
Please contact Guest Access Services for specific ship accessibility eatures. You may also visit http://www.carnival.com/about-carnival/special-needs.aspx



Guest Capacity: 2,980 (Double Occupancy) Total Staff: 1,150 Registry: Panama






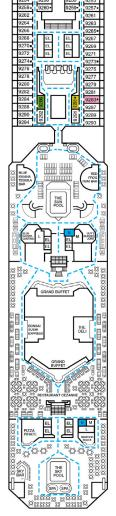






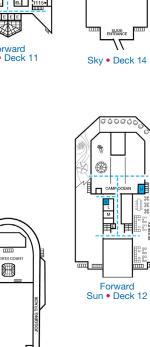


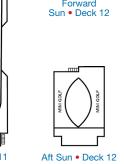
EL EL











Riviera • Deck 1











Atlantic • Deck 4

Promenade • Deck 5

Empress • Deck 7

Lido • Deck 9

Panorama • Deck 10

Aft Spa • Deck 11