CARNIVAL RADIANCE

ACCOMMODATIONS SYMBOL LEGEND

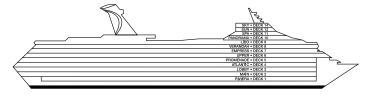
- ▲ Twin Bed and Single Sofa Bed
- ★ 2 Twin Beds (convert to King) and Single Sofa Bed
- 2 Twin Beds (convert to King) and 1 Upper Pullman
- : 2 Twin Beds (convert to King) and 2 Upper Pullmans
- 2 Twin Beds (convert to King), Single Sofa Bed and 1 Upper Pullman
- † 2 Twin Beds (convert to King) and Double Sofa Bed
- 2 Twin Beds (convert to King), Double Sofa Bed and
- 2 Twin Beds (convert to King), Single Sofa Bed with Convertible Bunk
- ◆ Stateroom with 2 Porthole Windows
- Connecting staterooms (ideal for families and groups of friends)
- * Twin beds do not convert to a King Bed.
- U Unisex Wheelchair Accessible Restroom

- All accommodations are non-smoking.
- --- Accessible Routes including Ramps
- Restrooms, Elevators, Lifts and other Accessible Areas
- Fully Accessible Staterooms (FAC) Fully Accessible Staterooms - Single Side Approach (FAC-SSA)
- Ambulatory Accessible Staterooms (AAC)

DECK PLANS

Please contact Guest Access Services for specific ship accessibility eatures. You may also visit http://www.carnival.com/about-carnival/special-needs

Spa accommodations include private access, special amenities and priority reservations at the Cloud 9 Spa.




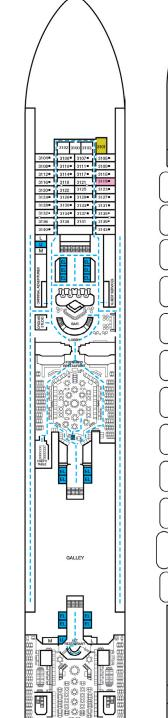
Gross Tonnage: 101,509 Length: 893 Feet Beam: 116 Feet Cruising Speed: 21 Knots Guest Capacity: 2,984 (Double Occupancy) Total Staff: 1,108 Registry: The Bahamas

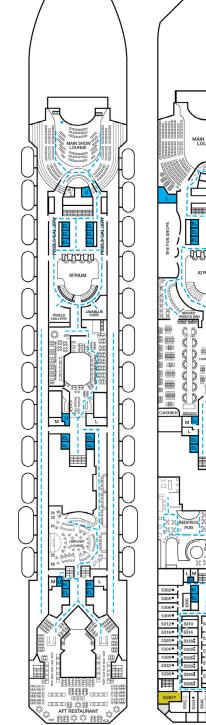
Cloud 9 and ACCOMMODATIONS


SALON 3 1103 1107

Forward

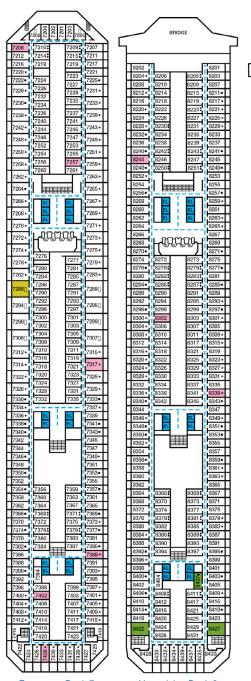


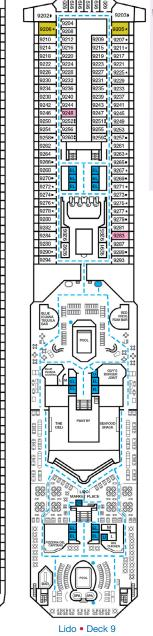


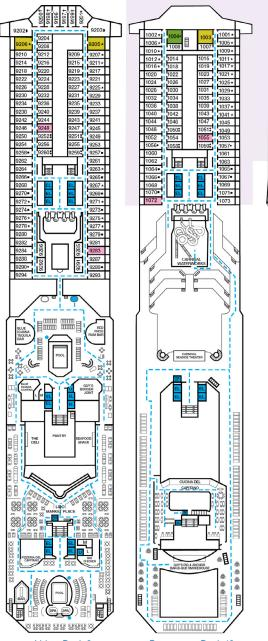


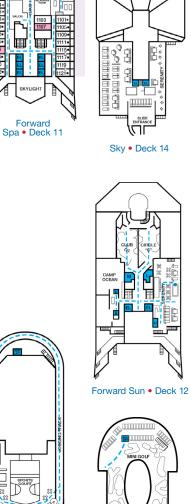




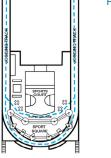














Main • Deck 2 Riviera • Deck 1

Lobby • Deck 3

Atlantic • Deck 4

Promenade • Deck 5

Upper • Deck 6

Empress • Deck 7

Verandah • Deck 8

Panorama • Deck 10

Aft Spa • Deck 11