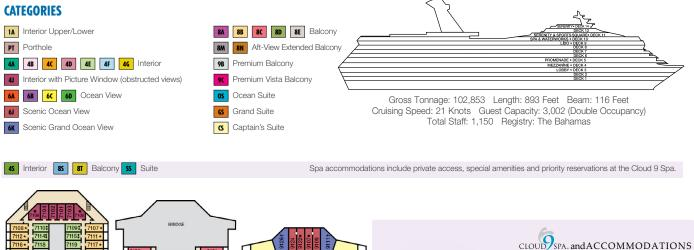
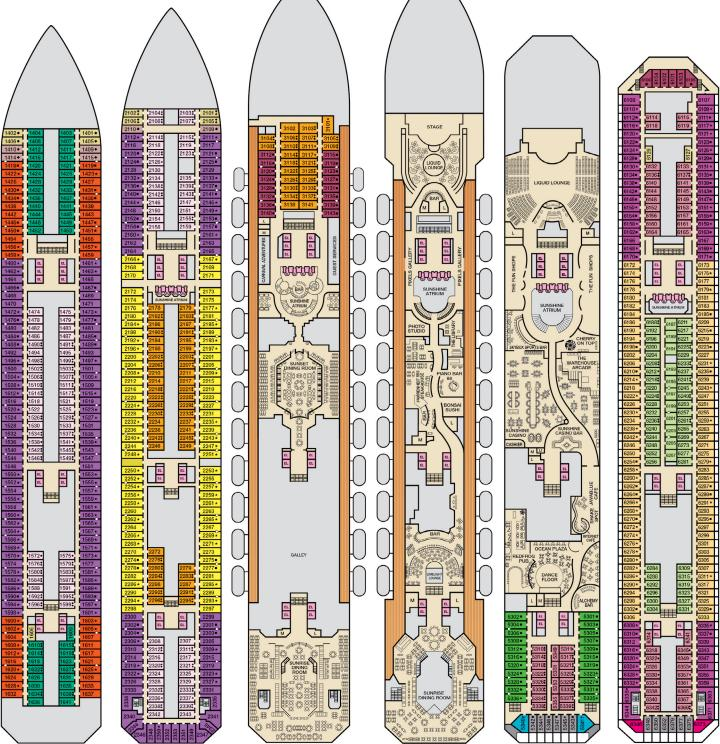
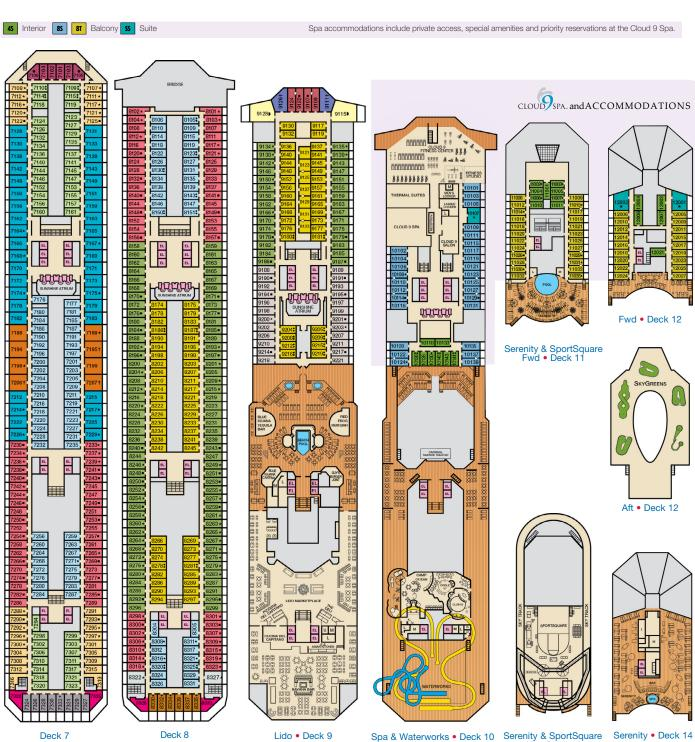
## **ACCOMMODATIONS SYMBOL LEGEND**

- ▲ Twin Bed and Single Sofa Bed
- ★ 2 Twin Beds (convert to King) and Single Sofa Bed
- · 2 Twin Beds (convert to King) and 1 Upper Pullman
- 2 Twin Beds (convert to King) and 2 Upper Pullmans
- 2 Twin Beds (convert to King), Single Sofa Bed and 1 Upper Pullman
- † 2 Twin Beds (convert to King) and Double Sofa Bed
- 2 Twin Beds (convert to King), Double Sofa Bed and
- ◆ Stateroom with 2 Porthole Windows
- Connecting staterooms (ideal for families and groups of friends) \* Twin Beds do not convert to a King Bed.
- U Unisex Wheelchair Accessible Restroom
- Accessible staterooms are available for guests with disabilities. Please contact Guest Access Services at 1-800-438-6744 ext. 70025 for details, or visit http://www.carnival.com/about-carnival/special-needs.aspx
- **CATEGORIES** 4A 4B 4C 4D 4E 4F 4G 4S Interior Staterooms: Beds 1A Interior Upper/Lower do not convert to King when both Upper Pullmans in use. PT Porthole All accommodations are non-smoking. 6J Scenic Ocean View



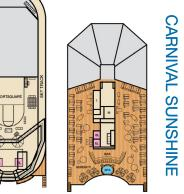






Fwd • Deck 12

Serenity & SportSquare Fwd • Deck 11



Deck 1

Deck 2

Lobby • Deck 3

Mezzanine • Deck 4

Promenade • Deck 5

Deck 6

Aft • Deck 11

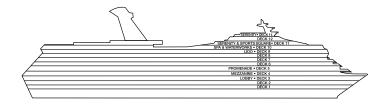
## **CARNIVAL SUNSHINE**®

## **ACCOMMODATIONS SYMBOL LEGEND**

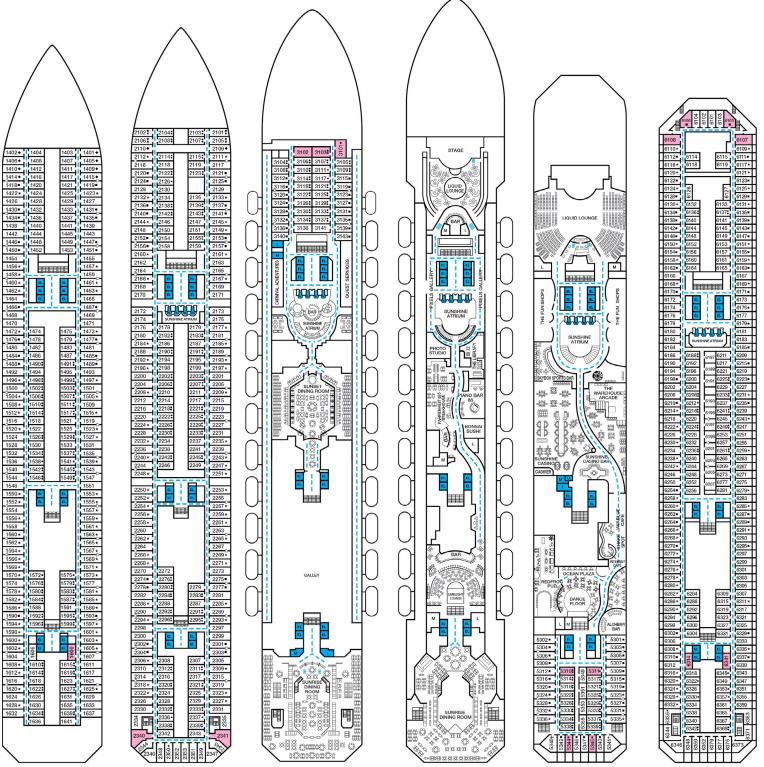
- ▲ Twin Bed and Single Sofa Bed
- ★ 2 Twin Beds (convert to King) and Single Sofa Bed
- 2 Twin Beds (convert to King) and 1 Upper Pullman
- 2 Twin Beds (convert to King) and 2 Upper Pullmans
- 2 Twin Beds (convert to King), Single Sofa Bed and 1 Upper Pullman
- † 2 Twin Beds (convert to King) and Double Sofa Bed
- ◆ Stateroom with 2 Porthole Windows
- Connecting staterooms (ideal for families and groups of friends)
- \* Twin beds do not convert to a King Bed.
- U Unisex Wheelchair Accessible Restroom All accommodations are non-smoking.
- --- Accessible Routes including Ramps
- Restrooms, Elevators, Lifts and other Accessible Areas
- Ambulatory Accessible Staterooms (AAC)

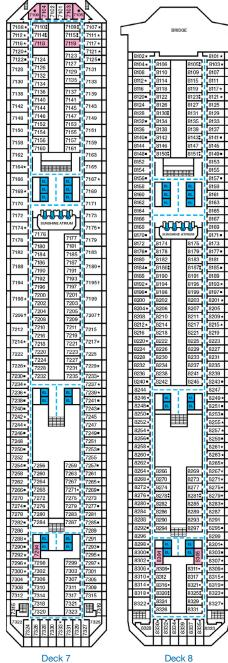
## **DECK PLANS**

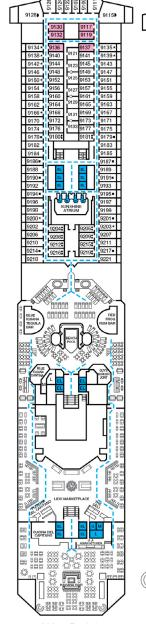
Please contact Guest Access Services for specific ship accessibility http://www.carnival.com/about-carnival/special-needs.aspx

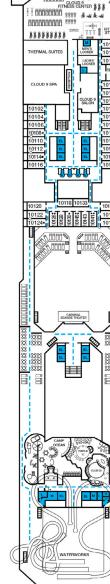


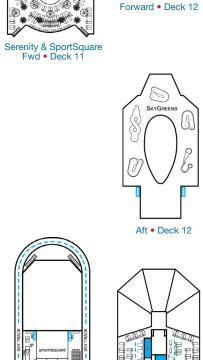
Gross Tonnage: 102,853 Length: 893 Feet Beam: 116 Feet Cruising Speed: 21 Knots Guest Capacity: 3,002 (Double Occupancy)
Total Staff: 1,150 Registry: The Bahamas















Deck 6

Deck 7

Lido • Deck 9

Spa & WaterWorks • Deck 10 Serenity & SportSquare Serenity • Deck 14 Aft • Deck 11

Deck 1

Lobby • Deck 3

Mezzanine • Deck 4

Promenade • Deck 5